VIKING® LID-EASE

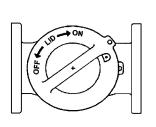
BASKET-TYPE LINE STRAINERS

Section	640
Page	640.1
Issue	G

FEATURES

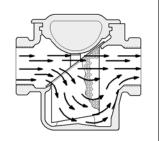
- LIGHT IN WEIGHT
- EASY TO CLEAN
- LOW PRESSURE DROP
- SMALL IN OVERALL DIMENSION
- VIKING QUALITY CONSTRUCTION IN CAST IRON OR STAINLESS STEEL





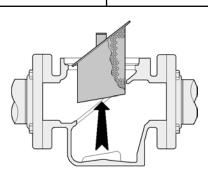
EASY LID REMOVAL

Simple rotation of lid disengages breech lock for easy removal. No special tools required.



SMOOTH FLOW PATTERN

The inclined position of strainer basket adjacent to porting allows for smooth flow patterns.




SIMPLE CLEANING

When basket requires cleaning simply vent system pressure, remove lid and withdraw basket from top. Foreign matter contained in basket will not drop back into system.

Viking Lid-Ease® Simplex Strainers provide protection for your pumping system with low pressure drop. The inclined position of the strainer basket adjacent to the porting provides smooth flow patterns not found in conventional basket-type strainers.

Viking's Lid-Ease Simplex Strainers reduce cleaning problems encountered with conventional strainers. Simple lid rotation disengages the breech lock type lid permitting easy removal of the basket. Basket is removed from the top of the strainer, possibly eliminating the need to completely drain the system or allowing foreign matter to drop back into the line when the strainer is cleaned. The relatively small port-to-port dimensions of the strainer allow easy installation.





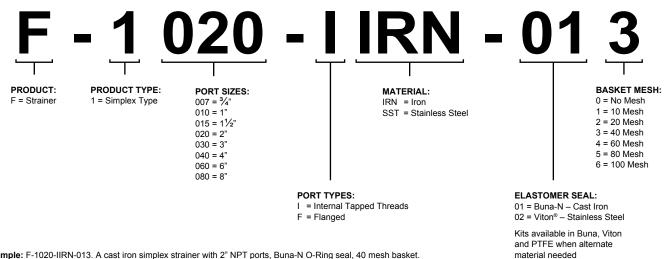
Viking Lid-Ease Simplex Strainers are designed with a weatherseal lid to protect the breech lock area from exterior elements and prevent air infiltration into the pump suction. Strainers are also equipped with a drain plug for complete draining of strainer if needed.

Tapped or flanged end ports available. See page 2.

Section	640
Page	640.2
Issue	G

VIKING® LID-EASE **BASKET-TYPE LINE STRAINERS**

MODEL NUMBERING CODE



Example: F-1020-IIRN-013. A cast iron simplex strainer with 2" NPT ports, Buna-N O-Ring seal, 40 mesh basket.

Viton® — Registered trademark of DuPont Performance Elastomers.

OPTIONS



OPTIONAL MAGNETIC INSERTS

Magnetic inserts are available for trapping ferrous particles too small for the basket straining media. The inserts are secured to basket handle using a spring clip which makes removal for cleaning a simple task.



OPTIONAL PRESSURE DIFFERENTIAL INDICATORS

Pressure differential indicators are available as an option to indicate when basket needs to be cleaned. Consult Factory.

VIKING® LID-EASE

BASKET-TYPE LINE STRAINERS

Section	640
Page	640.3
Issue	G

FEATURES - SPECIFICATIONS



Tapped Ports 34", 1", 11/2", 2" & 3"



Flanged Ports 2", 3", 4", 6" & 8"

Strainer bodies are available in cast iron or stainless steel materials. For normal use, baskets of double wall construction are recommended. The inner stainless steel screen (10, 20, 40, 60, 80 or 100 mesh) is rigidly supported by a perforated stainless steel basket having maximum hoop strength so that a high differential pressure over the

basket will not burst or distort the basket to the extent that it cannot be withdrawn from the body.

Stainless steel construction can also be used for steel requirements in the chemical, petrochemical and pharmaceutical industries.

SPECIFICATIONS — AVAILABLE MESH SIZES

Mesh	10	20	40	60	80	100
Opening (Inches)	.075	.034	.015	.0092	.007	.0055
Opening (Microns)	1910	860	380	230	190	140

SPECIFICATIONS — STRAINERS

Model	Port Size	Nominal Pipe Area	① Standard Basket Perforation	Basket Surface Area	Basket Free Area	Ratio Free Area /	Maximum Basket Differential Pressure
Number	Inches	Inches ²	Inches	Inches ²	Inches ²	Port Area	PSID
F-1007	3/4"	.53	.156	8.6	5.4	10.2	150
F-1010	1"	.86	.156	8.6	5.4	6.3	150
F-1015	1½"	2.04	.156	17.9	11.3	5.5	150
F-1020	2"	3.36	.188	33	16.8	5.0	150
F-1030	3"	7.39	.188	66	33.7	4.6	125
F-1040	4"	12.73	.188	113	57.6	4.5	125
F-1060	6"	28.9	.188	233	118.8	4.1	75
F-1080	8"	50.0	.188	636	324.7	6.5	50

① For other basket perforations, consult the factory.

Section	640
Page	640.4
Issue	G

VIKING® LID-EASE BASKET-TYPE LINE STRAINERS

SPECIFICATIONS

CONSTRUCTION — CAST IRON

Body & Lid	O-Ring for Lid	Basket Material
Cast Iron	① Buna-N	316 Stainless Steel

① Buna-N O-Ring standard, Viton® and PTFE (Derivative) Encapsulated optional. For other materials consult factory.

SPECIFICATIONS — CAST IRON

Model	Port Size	① Nominal Capacity Suction Rating	Rated System Pressure	② Temperature Range	Approximate Shipping Weight
Numbers	Inches	GPM	PSI	Degrees F.	Pounds
F-1007-IIRN	3 3/4"	20	200	-40 to 400	7
F-1010-IIRN	③ 1"	30	200	-40 to 400	7
F-1015-IIRN	③ 1½"	50	200	-40 to 400	9
F-1020-FIRN	4 2"	100	200	40 to 400	16
F-1020-IIRN	③ 2"	100	200	-40 to 400	13
F-1030-FIRN	4 3"	200	⑤ 125	-40 to 400	40
F-1030-IIRN	③ 3"	200	0 125	-40 10 400	30
F-1040-FIRN	4 4"	400	⑤ 125	-40 to 400	73
F-1060-FIRN	4 6"	800	⑤ 125	-40 to 400	120
F-1080-FIRN	4 8"	1500	⑤ 125	-40 to 400	300

- ① Capacity based on approx. 1 PSI pressure drop with 40 mesh basket and 38 SSU liquid.
- ② Elastomers suitable for temperature must be used.
- 3 Tapped ports compatible with standard pipe. (NPT Threads)
- Flanged ports suitable for use with 125# ANSI cast iron or 150# ANSI steel companion flanges or flanged fittings.
- (5) 175 PSI on liquid temperature below 150° F.



Viking Lid-Ease® Strainer
1½" size, Cast Iron
with tapped ports.



Viking Lid-Ease Strainer 4" Size, Stainless Steel with flanged ports.

CONSTRUCTION — STAINLESS STEEL

Body & Lid	O-Ring for Lid	Basket Material
316 Stainless Steel	Viton®	316 Stainless Steel

SPECIFICATIONS — STAINLESS STEEL

	Port Size	① Nominal Capacity Suction Rating	Rated System Pressure	② Temperature Range	Approximate Shipping Weight
Model Numbers	Inches	GPM	PSI	Degrees F.	Pounds
F-1007-ISST	3 3/4"	20	200	-100 to 400	7
F-1010-ISST	③ 1"	30	200	-100 to 400	7
F-1015-ISST	③ 1½"	50	200	-100 to 400	10
F-1020-FSST	4 2"	100	200	-100 to 400	20
F-1020-ISST	③ 2"	100	200	-100 10 400	14
F-1030-FSST	4 3"	200	⑤ 125	-100 to 400	44
F-1040-FSST	4 4"	400	⑤ 125	-100 to 400	77
F-1060-FSST	4 6"	800	⑤ 125	-100 to 400	128

- ① Capacity based on approx. 1 PSI pressure drop with 40 mesh basket and 38 SSU liquid.
- ② Elastomers suitable for temperature must be used.
- $\ensuremath{\mathfrak{G}}$ Tapped ports compatible with standard pipe. (NPT Threads)
- ④ Flanged ports suitable for use with 150# ANSI steel or stainless steel companion flanges or flanged fittings.

VIKING® LID-EASE

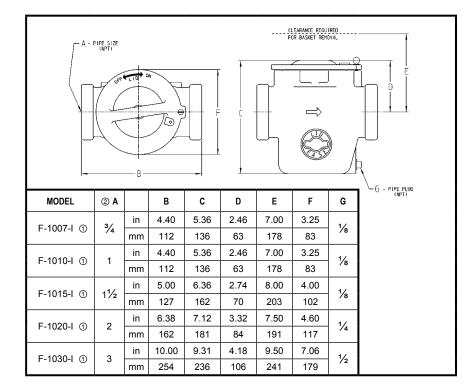
BASKET-TYPE LINE STRAINERS

Section	640
Page	640.5
Issue	G

DIMENSIONS

These dimensions are average and not for construction purposes. Certified prints on request.

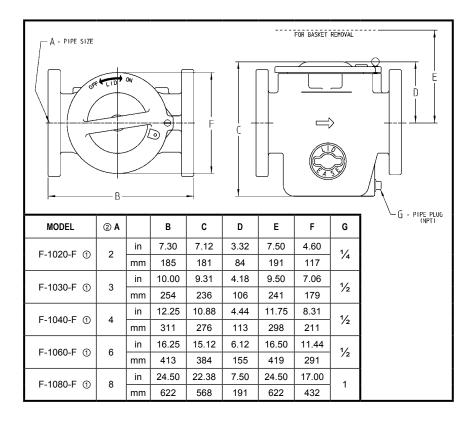
DIMENSIONS— STRAINERS WITH TAPPED PORTS



① IRN—Iron, SST—Stainless Steel. (See specifications tables for available materials of construction).

These dimensions are average and not for construction purposes. Certified prints on request.

DIMENSIONS-STRAINERS WITH FLANGED PORTS



① IRN—Iron, SST—Stainless Steel (See specifications tables for available materials of construction).

Tapped ports compatible with standard pipe. (NPT Threads)

② Flanged ports suitable for use with 125# ANSI cast Iron or 150# ANSI steel or stainless steel companion flanges or flanged fittings.

Section	640
Page	640.6
Issue	G

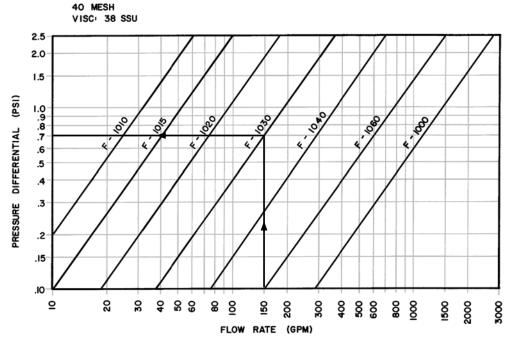
VIKING® LID-EASE BASKET-TYPE LINE STRAINERS

PRESSURE DROP INFORMATION

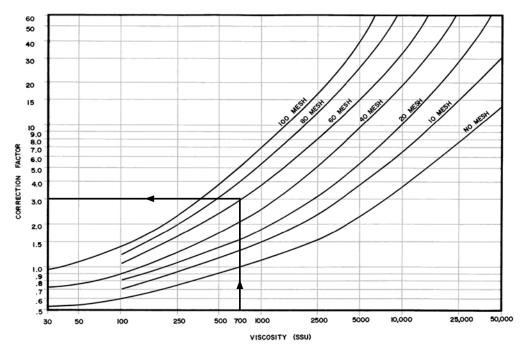
Example: To determine the pressure drop across a strainer for a pump with 3" ports producing a flow rate of 150 GPM, with a viscosity of 700 SSU; first, determine the nominal pressure differential for the 3" strainer (F-1030) by following 150 GPM vertically until it intersects the F-1030 curve then read horizontally on the Pressure Drop Curve

the nominal pressure differential (.7 psi). Using the Correction Curves, enter vertically at 700 SSU and proceed until intersecting the 60 mesh curve, then read the correction factor horizontally (3.0). Therefore, the actual pressure drop will be $3.0 \times .7 = 2.1 \text{ psi} (4.28" \text{ of Hg.})$

PRESSURE DROP CURVES



CORRECTION CURVES



VIKING PUMP • A Unit of IDEX Corporation • Cedar Falls, IA ©2015