CORNELL PUMP COMPANY



WARRANTY

SELF-PRIMING



EFFICIENT BY DESIGN



SELF-PRIMING PUMPS



EFFICIENT, DURABLE, INNOVATIVE and dependable are all words that people use to describe Cornell pumps. The Cornell STX, STL & STH Self-Priming Lines are the newest products from Cornell Pump following a tradition of building world-class pumping equipment.

Efficient by Design is not only our mantra, but it is also our priority when designing our equipment. The Self-Priming Line exceeds the efficiency ratings of the competition by multiple efficiency points, without sacrificing lift capability. This improvement translates into energy cost savings over the life of the pump.

In addition to being focused on efficiency, Cornell Pump is also known for its innovative features. The Self-Priming Pumps follow this tradition by the addition of the Cycloseal® sealing system, which will extend your seal life.

Have an existing self-primer installed? Contact Cornell Pump regarding the retrofit program, which allows the Cornell STX rotating assemblies to retrofit into your existing pump volute.

SELF PRIMING PUMP

FEATURES AND BENEFITS

CORNELL CYCLOSEAL® SEALING SYSTEM with Run-Dry™, Type 2 silicon carbide seal and grit removal system.

CORNELL PUMP FIVE-YEAR WARRANTY is standard on all STX STL, & STH pumps.

17-4 PH STAINLESS STEEL SHAFT and oversized bearings extends the operating range and reduces shaft breakage.

HIGH-EFFICIENCY DESIGN pumps more liquid using less energy for substantial savings over the life of the pump.

ADJUSTABLE WEAR PLATE is abrasion resistant and easily accessible for replacement.

MODULAR DESIGN rotating assembly for easy conversion to SAE engine driven applications. The unique case design immediately identifies it as a Cornell pump.

DOUBLE-LIP SEALS with atmospheric vents provide added protection for bearings.

DUCTILE IRON CONSTRUCTION for increased durability and resistance to wear.

HIGH RPM CAPACITY for high-head and engine driven applications.

DROP-IN REPLACEMENT for many existing installations.

OVERSIZED OIL RESERVOIR provides superior bearing cooling.

THREADED IMPELLER for increased strength.



STX/STH/STL

SPECIFICATIONS

HOUSING MATERIAL	DUCTILE IRON ASTM A536
IMPELLER MATERIAL	DUCTILE IRON ASTM A536
BACK PLATE	DUCTILE IRON ASTM A536
DISCHARGE SIZES	2", 3", 4", 6", 8" AND 10"
FLOW RATES	UP TO 4,200GPM / 954 M³/H
TDH	UP TO 253' / 77 M
SEAL TYPE	TYPE II, MECHANICAL
SOLIDS HANDLING DIAMETER	UP TO 3"
IMPELLER TYPE	SEMI-OPEN
SHAFT	17-4 PH STAINLESS STEEL

STX/STH/STL OPTIONS

- Discharge check valve
- CD4MCu pump end
- · Self-cleaning wear plate
- Complete replacement rotating assembly
- · Optional hardened ductile impeller
- Optional hardened steel wear plate
- V-belt drive
- SAE engine mount
- Air-release valve

REMOVABLE COVER PLATE

Cornell STX, STL & STH Pumps have a removable coverplate that provides quick access to the pump's impeller.



SOLIDS HANDLING IMPELLER

Ductile iron two-blade impeller handles solids up to 3" in diameter. Impeller backvanes reduce the buildup of foreign matter and pressure in the stuffing box.

THE INNOVATIIVE CORNELL CYCLOSEAL® SEALING SYSTEM Eliminates air and gas pockets and keeps solids away from the seal area, extending seal life up to 3 times the industry average.



CORNELL SELF-PRIMING PUMPS







STX SERIES

DISCHARGE SIZES	3", 4", 6", 8", & 10"
FLOW RATES	Up to 4200 GPM / 954 m³/h
TDH	Up to 205' / 62 m
SOLIDS HANDLING DIA.	Up to 3"

STX pumps offer better efficiency than competitors, while maintaining flange-to-flange interchangeability. More robust than standard selfprimers, the oversize bearing frame and Cycloseal® design mean longer pump life and less maintenance than industry standards.

STH SERIES

DISCHARGE SIZES	2", 3", and 4"
FLOW RATES	Up to 2000 GPM / 454 m³/h
TDH	Up to 253' / 77 m
SOLIDS HANDLING DIA.	Up to 3"

STH series is high head WITHOUT requiring a booster pump. With heads up to 253', excellent efficiencies and flow, the STH series is able to tackle the most demanding applications. No booster pump means reduced maintenance and a simpler, more reliable solution.

STL SERIES

DISCHARGE SIZE	8"
FLOW RATES	Up to 2400 GPM / 545 m³/h
TDH	Up to 140' / 43m
SOLIDS HANDLING DIA.	Up to 3"

The STL series offers large flow rates, while maintaining lower head. The small form factor of the STL can fit into tight work areas, while delivering flows up to 2,400 GPM. Good solids handling capability, Cornell Quality, and Cycloseal® design set it apart.

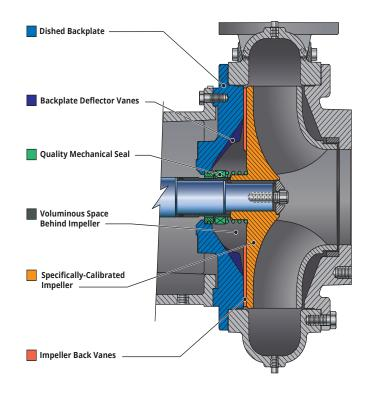
WE PUT OUR BEST IDEAS TO THE TEST

Our modern hydraulics lab is the proving ground for all Cornell pumps. Our goal is to deliver the most efficient pumps at a time when energy costs are escalating. Technicians, under the direction of Registered Professional Engineers, conduct certified performance tests that precisely determine the performance and NPSH required for particular design conditions.

The focal point of the research facility is a 80,000 gallon (302,833 liters) closed loop system for running accurate low pressure tests. It can circulate up to 60,000 gallons (227,125 liters) of water per minute. All test motors are calibrated, and adhere to the Hydraulic Institute Standards in testing. A variable frequency drive will allow us to test pumps up to 4,000 horsepower at various speeds. Additional tests can be conducted upon customer request.










Photograph reprinted with the permission of John Crane. © John Crane 2014



CYCLOSEAL® DESIGN

The patented, premium mechanical seal system that distinguishes our pumps from all others.

One of the main reasons STX pumps have a distinctive edge on competitors is Cornell's patented Cycloseal design that removes solids and abrasive material from the seal area, while purging air and gas pockets. This innovative cyclonic action extends seal life and eliminates the need for venting or flush water.

EXTENDED SEAL LIFE: Cornell's Cycloseal® design has proven itself in the toughest applications — in some cases more than tripling the normally expected mechanical seal life.

SYSTEM SAVINGS: The Cycloseal® system requires no external water flush, filters, grease cups, piping or instrumentation normally associated with packing or double mechanical seals.

MAINTENANCE SAVINGS: Longer seal life which translates into less pump down time and lower maintenance costs.

TYPE II SEALS

Part of the Cycloseal system

SELF-ALIGNING SEALS compensate for shaft movement, primary sealing wear, and machine tolerances.

NON-PUSHER DESIGN has no dynamic O-rings to hang up. All seal movement occurs in the bellows.

NON-CLOGGING SINGLE COIL SPRING is more dependable than multiple spring designs.

NO SET SCREWS to mar the shaft or sleeve.

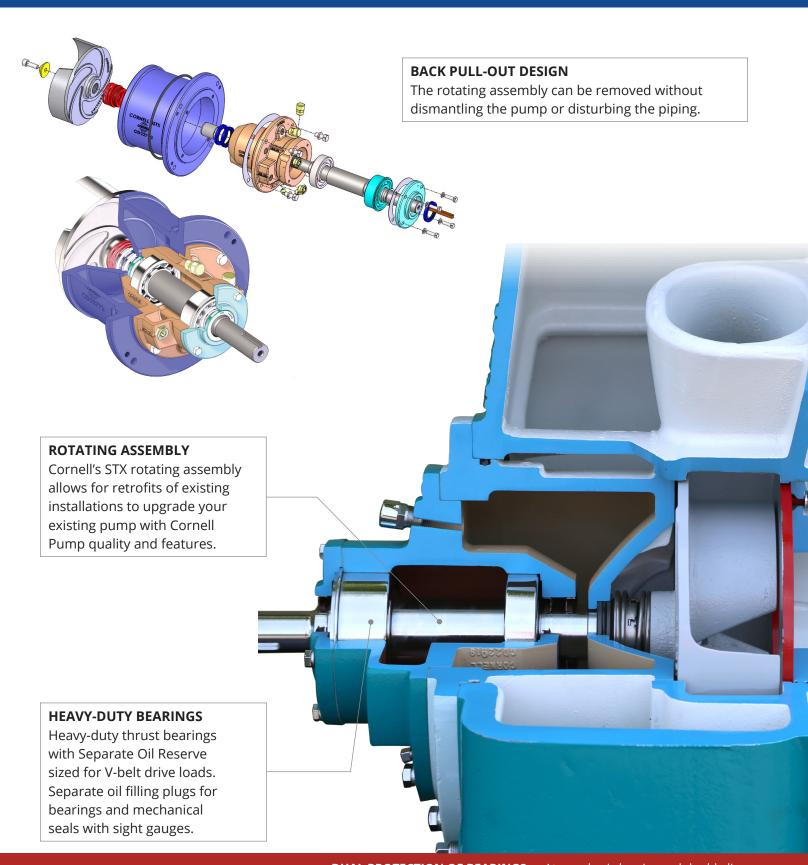
TEMPERATURE LIMITS	-40°F/-40°C to +160°F/70°C (Buna); -40°F/-40°C to +400°F/200°C (Viton®).* Silicon carbide vs. silicon carbide.						
SEAL FACES							
ELASTOMERIC BELLOWS	Buna-N, Viton® .						
HARDWARE	Stainless steel.						

^{*}Consult Factory for high temperature applications

Watch the Cycloseal video online to see it in action: https://www.cornellpump.com/cycloseal-system/

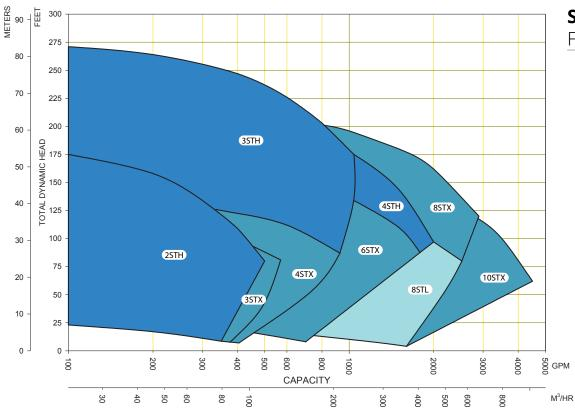


FEATURES A FIVE YEAR WARRANTY

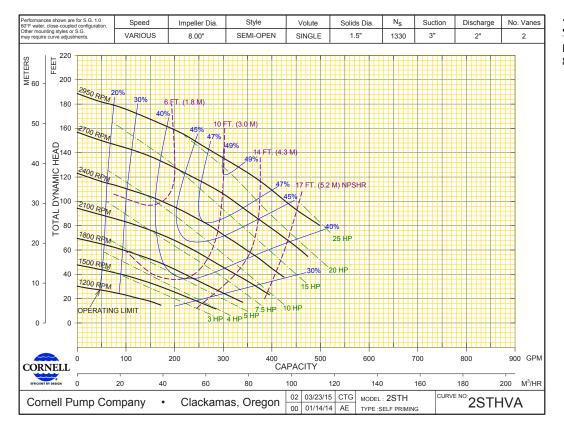


SELF-PRIMING PUMP CURVES CORNELL





STX/STH/STL **FAMILY MAP**

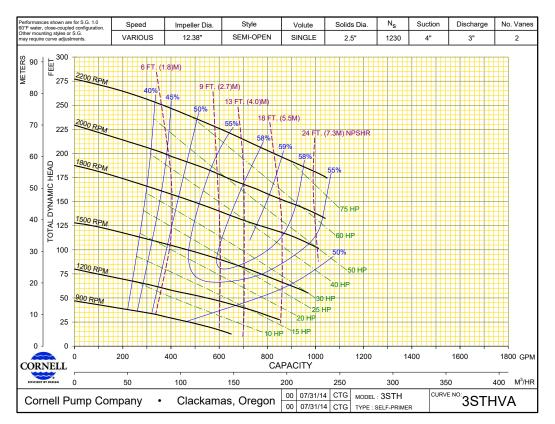


2STH

BEP 49% 8" IMPELLER DIA.

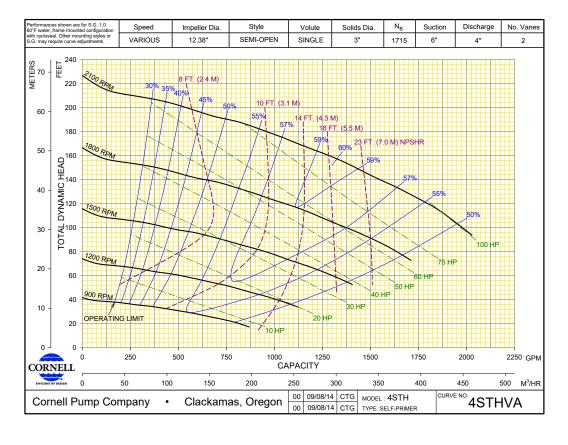


SELF-PRIMING PUMP CURVES



3STH

BEP 59% 12.38" IMPELLER DIA.

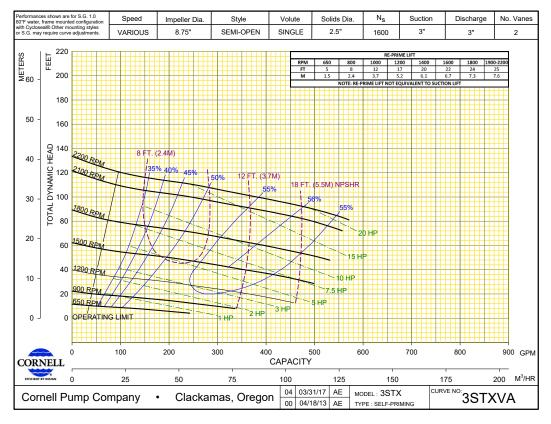


4STH

BEP 60% 12.38" IMPELLER DIA.

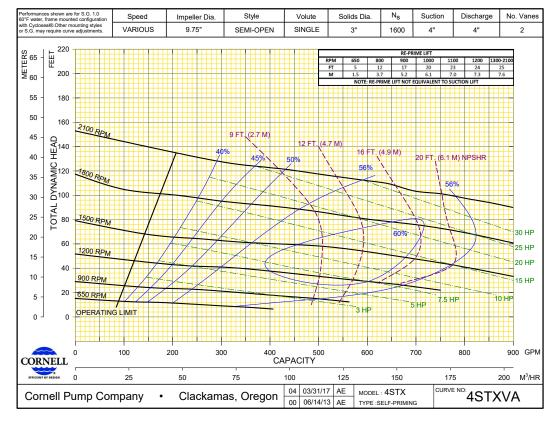
SELF-PRIMING PUMP CURVES CORNELL





3STX

BEP 56% 2200 RPM

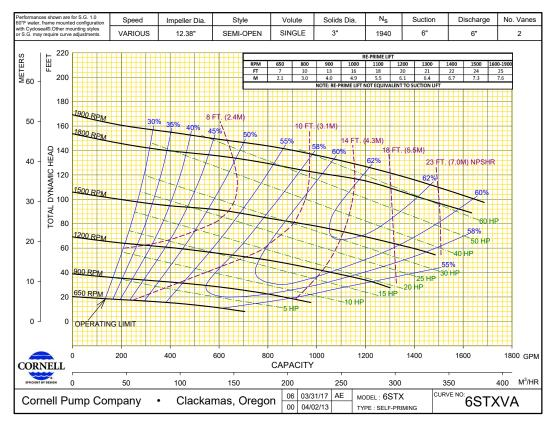


4STX

BEP 60% 2100 RPM

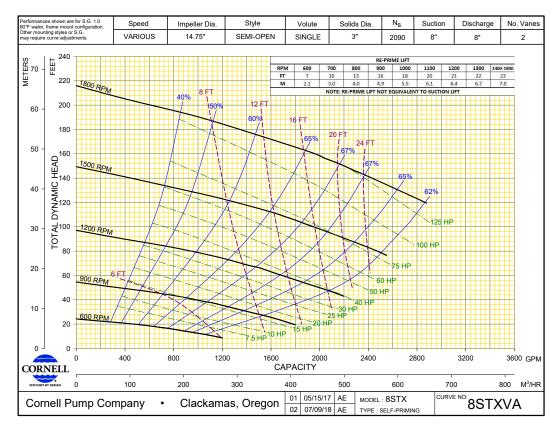


CORNELL SELF-PRIMING PUMP CURVES



6STX

BEP 62% 1900 RPM



8STX

BEP 67% 1800 RPM

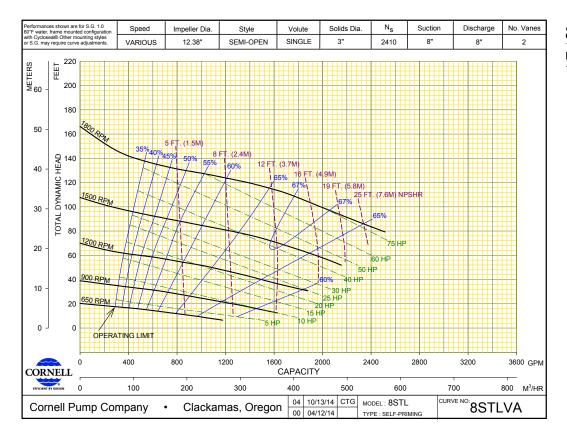
SELF-PRIMING PUMPS CORNELL



Other mounting styles or S.G.		Speed	Impeller Dia.		Style			Volute		Solids Dia.		N _s	Sucti	on D	n Discharge		No. Vanes	
		VARIOUS	14.7	75"	SEMI-OPEN			SINGLE		3"		2625	10"	·	10"		2	
တ္သ	□ 240						ш					RE-PI	RIME LIFT					Г
造70 -	LET 240						##F	RPM	600	700	800	900	1000	1100	1200	1300	1400-1600	
METERS - 04	220						╨	FT M	5 1.5	9 2.7	13 4.0	16 4.9	17 5.2	18 5.5	19 5.8	21 6.4	7.0	
_						*****	##E						EQUIVALEN					
							###											
60 -	200																	
	180	1600 RPM	6 FT. (1.8 M	· ·														-
		1	0 F I. (I.6 M)		8 FT. (2.4	M											
50 -	160	1500 -	7	5	0%	1	IVI)											
	₽''°	1500 RPM				0%\		10 F	T. (3.0 N	l)								
	TOTAL DYNAMIC HEAD 00 10 10 10 10 10 10 10 10 10 10 10 10						7	0%		12 FT	(3.7 M)							
	±140	1400 RPM		1			₩	-	75%	\			. (4.3 M)					
40 -	⋚				11/4	44411	`\ /		X-		79%	14 1						
	₹120	1300 RPM		-41	√ / ``		/		$/ \mathbb{N}^{\times}$	-7/	4			FT. (4.9	9 M) NPS	HR		
	∑ `	- V IVI			1		4.		44	//	1	<u> </u>	81%	1				
		1200 RPM		4	7	T 1/				7	_\	< 1		1				
30 -	₹100	-		$T \rightarrow \gamma$		17		7	/	١	7	_ `	\		- 79 %			
	5	1100 RPM		44 /		7/-	\rightarrow \angle	Α.		1			\leftarrow	< <u>1</u>	7	5%√ <i>7</i> ₽į	Ava	
	⊢ 80			\ \ \ \ \ \ \ \ \ \ \ \ \ \ \ \ \ \ \	+	$\mathcal{L}^{(1)}$	-/_		+	\ \ \ \ \ \ \ \ \ \ \ \ \ \ \ \ \ \ \	1						7000	
		1000 RPM	· · · · · · / /			$A \square \nabla$	/	1	4	1			1	1		×	100	
20 -	60				$\Box \gamma$		1	-7	1	× ×	/ *\	1		+	\rightarrow			
	00	900 RPM		7	Z	-/_		- 1		><		> <		$> \sim$	7	\sim	100 HP	
		800 RPM	 	<u> </u>		7	1					لخيا				~	0070	
	40	700 RPM	///////	-+-7					X.			7			1	75 I	ID.	
10 -		600 RPM	-/-//-/	- 7	/ - : `			1				><	7	50 1	60 HI	5 /51		
	20	GOO IKI IVI	+4	<i>*</i>		$\Lambda \rightarrow$	4			1			40	HP 50 I	HP			
	_0				+++			-		20) HP 25	HP ³⁰	HP	ш		###		
					1	FT. (1.2 V		1	0 HP 15	5 HP ²⁰		ш				###		
0 7	0	+						_						+				-
COP	IET I	0	500	1000	150	JU	200		25 ACITY	UU	30	UÜ	3	500	40	UU	45	00 GPM
CORN	NELL							CAP	ACITY									
EFFICIENT B	ey design	Ö	100 20	0	300	400		500)	600		700		800	900			M ³ /HR
Corr	nell P	ump Coi	mpany •	Cla	ckam	as, Or	egor) O	_	_			IOSTX LF-PRIMIN		CURVE NO	105	XTS	/A

10STX

BEP 81% 1600 RPM



8STL

BEP 67% 1800 RPM



MARKET AND PRODUCT LINE

















AGRICULTURE

FOOD PROCESS

INDUSTRIAL

MINING

MUNICIPAL

WATER **TRANSFER**

REFRIGERATION CONSTRUCTION





















SLURRY

SLURRY SM

MANURE

CUTTERS

SELF PRIMING

HIGH FLOW

MX SERIES

N SERIES



CYCLONE™



EDGE™



HYDRAULIC SUBS



IMMERSIBLE



CD4MCU



RUN-DRY™



PRIMING **SYSTEMS**



CYCLOSEAL®

Cycloseal® and Redi-Prime® are Registered Trademarks of Cornell Pump Company.

Cornell pumps and products are the subject of one or more of the following U.S. and foreign patents: 6,074,554; 6,036,434; 6,079,958; 6,309,169.

CORNELLPUMP.COM

©2019 CORNELL PUMP COMPANY



Cornell Pump Company Clackamas, Oregon, USA P: +1 (503) 653-0330 F: +1 (503) 653-0338

AUTHORIZED CORNELL PUMP DISTRIBUTOR