

Sethco

SEALLESS, END SUCTION, MAGNETIC DRIVE CENTRIFUGAL PUMPS

For Corrosive Liquids and Chemical Transfer



SEALLESS, END SUCTION, MAGNETIC DRIVE, CENTRIFUGAL PUMPS

FOR CORROSIVE LIQUIDS AND CHEMICAL TRANSFER

- Flows to 250 GPM (950 LPM)
- Heads to 94 feet (29 M)
- Powers to 10 HP (7.5 kW)
- Temperatures to 21 OOF (990C)
- 24 models available
- Materials of construction:

DESIGN FEATURES

- Magnetic drive, sealless design
- Close-coupled configuration
- No metal contact with process fluids
- Two-piece impeller and inner magnet assembly
- Stationary, self-aligning, replaceable ceramic shaft
- Bearing materials include ceramic and silicon carbide options
- Zero emissions
- Simple operation and ease of maintenance
- Available with optional FRP baseplate assembly
- Mounts to standard NEMA or IEC frame motors



APPLICATIONS

- Acids
- Bleaches
- Caustics
- Chemical Transfer
- Cleaning/Mixing
- Filtration
- Ideal for OEMs

- Processing
- Recirculation
- Reverse Osmosis
- Scrubber
- Seawater
- Solvents
- Wastewater

SEALLESS, SELF-PRIMING MAGNETIC DRIVE CENTRIFUGAL PUMPS

FOR CORROSIVE LIQUIDS AND CHEMICAL TRANSFER

- Flows to 230 GPM (870 LPM)
- Heads to 93 feet (28 M)
- Powers to 10 HP (7.5 kW)
- Temperatures to 21 OOF (990C)
- 24 models available
- Materials of construction:
- Polypropylene and Kynar (PVDF)

DESIGN FEATURES

- Self-priming magnetic drive, sealless design
- Close-coupled configuration
- Removable, integral suction basket strainer
- No metal contact with process fluids
- Two-piece impeller and inner magnet assembly
- Stationary, self-aligning, replaceable ceramic shaft
- Bearing materials include ceramic and silicon carbide options
- Zero emissions
- Simple operation and ease of maintenance
- Available with optional FRP baseplate assembly
- Mounts to standard NEMA or IEC frame motors



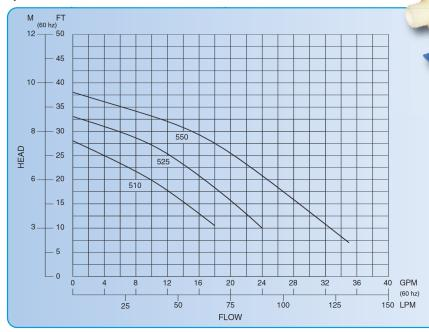
APPLICATIONS

- Acids
- Bleaches
- Caustics
- Chemical Transfer
- Cleaning/ Mixing
- Filtration
- Ideal for OEMs

- Processing
- Recirculation
- Reverse Osmosis
- Scrubber
- Seawater
- Solvents
- Wastewater

FOR FLOWS TO 30 GPM (115 LPM), HEADS TO 38 FT. (12 M)

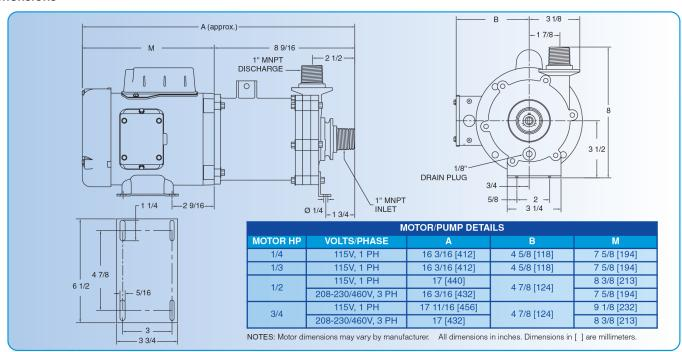
Composite Curves



FOR MODELS

PM/KM-510 PM/KM-525 PM/KM-550

Dimensions

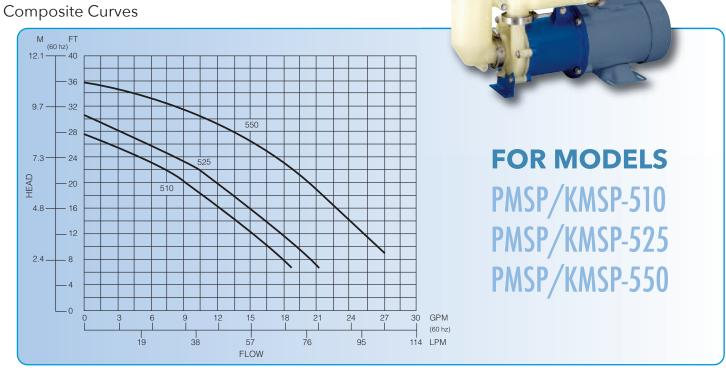


Pump Specifications: 6 Models Available

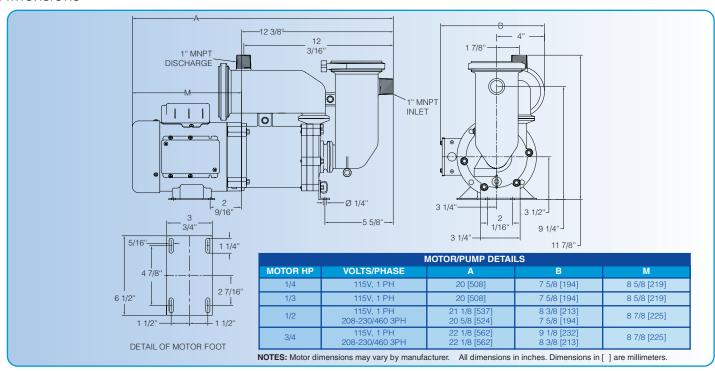
Model Number		Max Flow		Max Head		Max		Motor C	Weight (Lbs./Kg.)†					
Polypropylene PVDF	PVDF				Operating Temperature							(/		
		GPM	LPM	Ft.	M	iemperature	HP*	Volts	Hz	Phase	Туре	Lbs.	Kg.	
PM-510	KM-510	18	<i>7</i> 0	28	9	Polypropylene:	1/4	115		1 PH		30	13.6	
PM-525	KM-525	22	85	33	10	180°F / 82°C PVDF:	1/3	115	60	1 PH	TEFC	31	14.1	
PM-550	KM-550	30	115	38	12	210°F / 99°C	1/2	115/230		1 & 3 PH		34	15.5	

^{*} Customer supplied overload protection is required on 3 phase motors. **Consult Factory** for the following options: 50 Hz. motors, explosion proof motors, and alternate motor HPs. † Add approximately 3 lbs./1.4 kg. for PVDF. † Add approximately 20% extra for shipping weight.

FOR FLOWS TO 27 GPM (102 LPM), HEADS TO 36 FT. (11 M)



Dimensions



Pump Specifications: 6 Models Available

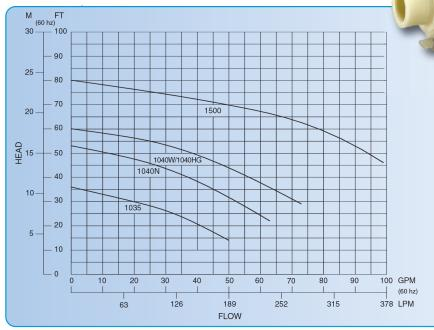
Model Number		Max Flow		Max Head		Max		Motor C		Weight (Lbs./Kg.)†			
Polypropylene	PVDF	max now		MAX II COL		Operating							
Polypropylene		GPM	LPM	Ft.	M	Temperature	HP*	Volts	Hz	Phase	Type	Lbs.	Kg.
PMSP-510	KMSP-510	18	68	28	8.5	Polypropylene: 180°F / 82°C PVDF: 210°F / 99°C	1/4	230/460	60	1 PH	TEFC	32	14.5
PMSP-525	KMSP-525	21	79	30	9		1/3			1 PH		33	15
PMSP-550	KMSP-550	27	102	36	11		1/2			1 & 3 PH		36	16.3

^{*} Customer supplied overload protection is required on 3 phase motors. Consult Factory for the following options: 50 Hz. motors, explosion proof motors, and alternate motor HPs.

[†] Add approximately 3 lbs./1.4 kg. for PVDF. [†] Add approximately 20% extra for shipping weight

FOR FLOWS TO 96 GPM (365 LPM), HEADS TO 80 FT. (24 M)

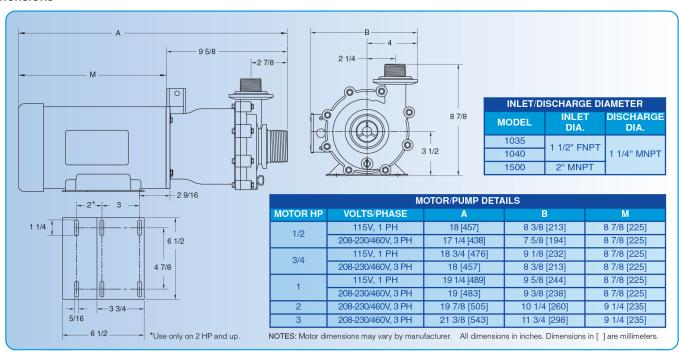




FOR MODELS

PM/KM-1035 PM/KM-1040N PM/KM-1040W PM/KM-1040HG PM/KM-1500

Dimensions



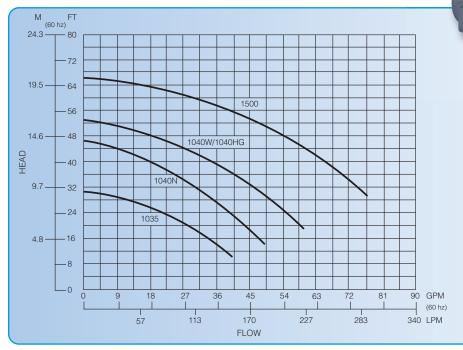
Pump Specifications: 10 Models Available

Model Number		Max Flow		Max Head		Max		Motor	Weight (Lbs./Kg.)†				
Polypropylene PVDF	PVDE			Max House		Operating			(155./ reg.)				
	"	GPM	LPM	Ft.	M	Temperature	HP*	Volts	Hz	Phase	Туре	Lbs.	Kg.
PM-1035	KM-1035	50	190	36	11	Polypropylene: 180°F / 82°C	1/2			1 PH	TEFC	34	15.5
PM-1040N	KM-1040N	62	235	53	16		1					37	16.8
PM-1040W	KM-1040W	73	280	60	18	<u>·</u>	1	115/230	60	I PH		37	16.8
PM-1040HG	KM-1040HG	73	280	60	18	PVDF: 210°F / 99°C	2					43	19.5
PM-1500	KM-1500	96	365	80	24		2			3 PH (230/460V)		43	19.5

^{*} Customer supplied overload protection is required on 3 phase motors. **Consult Factory** for the following options: 50 Hz. motors, explosion proof motors, and alternate motor HPs. † Add approximately 3 lbs./1.4 kg. for PVDF. † Add approximately 20% extra for shipping weight.

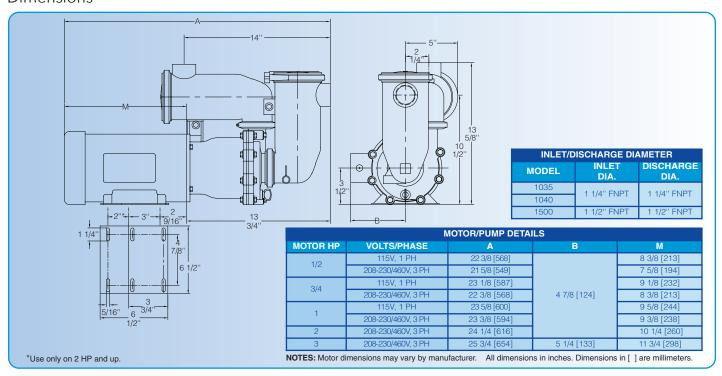
FOR FLOWS TO 76 GPM (288 LPM), HEADS TO 66 FT. (20 M)

Composite Curves



FOR MODELS
PMSP/KMSP-1035
PMSP/KMSP-1040N
PMSP/KMSP-1040W
PMSP/KMSP-1040HG
PMSP/KMSP-1500

Dimensions



Pump Specifications: 10 Models Available

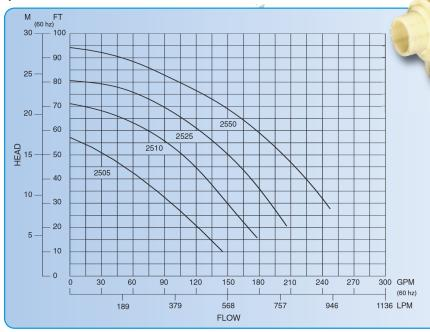
Model Number		Max Flow Max Head			Max		Motor C	Weight (Lbs./Kg.) †					
Polypropylene	PVDF	GPM	GPM LPM		M	Operating Temperature	HP*	Volts	Hz	Phase	Lbs. Kg.		
PMSP-1035	KMSP-1035	59	151	31	9.4	Polypropylene: 180°F / 82°C	1/2	115/230		1 & 3 PH		38	17
PMSP-1040N	KMSP-1040N	49	185	46	14		1		60			40	18
PMSP-1040W	KMSP-1040W	59	223	53	16		1				TEFC	41	18.6
PMSP-1040HG	KMSP-1040HG	60	227	53	16	PVDF: 210°F / 99°C	2	1				47	21.3
PMSP-1500	KMSP-1500	76	288	66	20		2			3 PH (47	21.3

^{*} Customer supplied overload protection is required on 3 phase motors. Consult Factory for the following options: 50 Hz. motors, explosion proof motors, and alternate motor HPs.

[†] Add approximately 3 lbs./1.4 kg. for PVDF. [†] Add approximately 20% extra for shipping weight.

FOR FLOWS TO 250 GPM (950 LPM), HEADS TO 94 FT. (29 M)

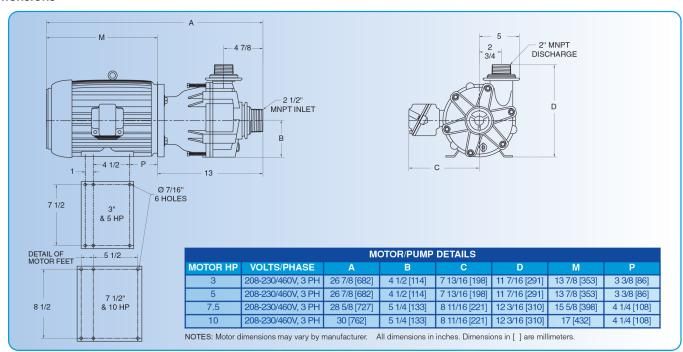
Composite Curves



FOR MODELS

PM/KM-2505 PM/KM-2510 PM/KM-2525 PM/KM-2550

Dimensions

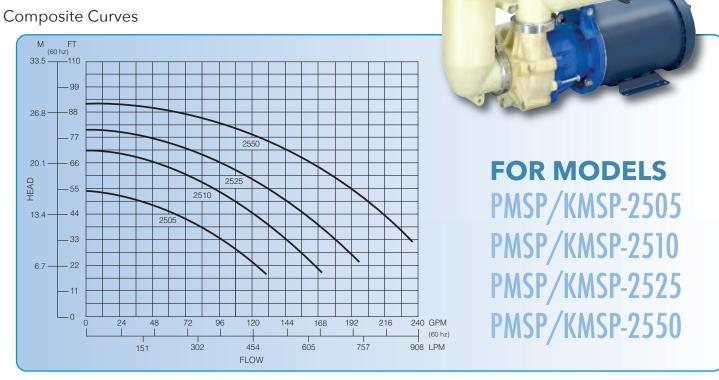


Pump Specifications: 8 Models Available

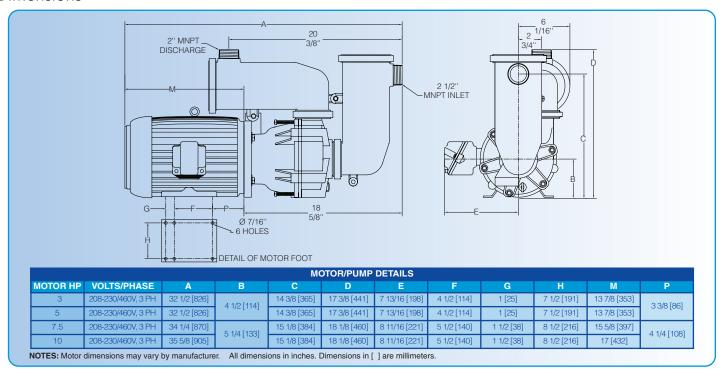
Model Number		Max Flow		Max Head		Max		Motor C	Weight (Lbs./Kg.)†				
Polypropylene	PVDF					Operating							
	FVD	GPM	LPM	Ft.	M	Temperature	HP*	Volts	Hz	Phase	Туре	Lbs.	Kg.
PM-2505	KM-2505	145	550	56	17	Polypropylene: 180°F / 82°C PVDF: 210°F / 99°C	3				TEFC	84	38.1
PM-2510	KM-2510	180	685	71	22		5	208-230/460	60	3 PH		126	57.2
PM-2525	KM-2525	205	780	80	24		5	200-230/400	00	3711		126	57.2
PM-2550	KM-2550	250	950	94	29		7 1/2					192	87.1

^{*} Customer supplied overload protection is required on 3 phase motors. **Consult Factory** for the following options: 50 Hz. motors, explosion proof motors, and alternate motor HPs. † Add approximately 3 lbs./1.4 kg. for PVDF. † Add approximately 20% extra for shipping weight.

FOR FLOWS TO 230 GPM (870 LPM), HEADS TO 93 FT. (28 M)



Dimensions



Pump Specifications: 8 Models Available

Model Number		Max Flow		Max Head		Max	Motor Characteristics*						Weight (Lbs./Kg.) †	
Polypropylene	PVDF					Operating			1101g (223./ 10g./					
	F 451	GPM	LPM	Ft.	M	Temperature	HP*	Volts	Hz	Phase	Туре	Lbs.	Kg.	
PMSP-2505	KMSP-2505	130	490	55	1 <i>7</i>	Polypropylene: 180°F / 82°C PVDF: 210°F / 99°C	3	208-230/460	60	3 PH	TEFC	91	41.3	
PMSP-2510	KMSP-2510	165	625	72	22		5					133	60.3	
PMSP-2525	KMSP-2525	190	<i>7</i> 19	80	24		5					133	60.3	
PMSP-2550	KMSP-2550	230	870	93	28		7 1/2					199	90.3	

^{*} Customer supplied overload protection is required on 3 phase motors. Consult Factory for the following options: 50 Hz. motors, explosion proof motors, and alternate motor HPs. † Add approximately 3 lbs./1.4 kg. for PVDF. † Add approximately 20% extra for shipping weight.