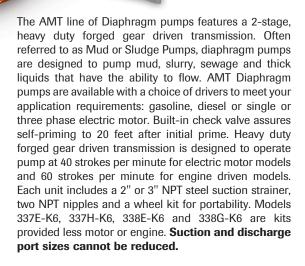
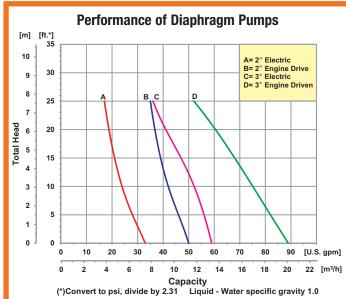


# **Self-Priming Diaphragm Pumps**

- Sand Cast Aluminum Construction for Portability and Durability
- Thermoplastic Santoprene Diaphragm
- 2" or 3" NPT Suction and Discharge Ports
- Self-Priming to 25 Ft. Lift
- Solids Handling and Dirty Water Design
- Maximum Solids Handling up to 1-5/8"
- Modular Component Design Permits Easy Maintenance and Cleanout
- Driver Options: Gasoline,
  Diesel or Electric Single &
  Three Phase Motors
- Delivers up to 90 GPM
- 90° Rotatable Base on All Models









# **Self-Priming Diaphragm Pumps**

### 2" Self-Priming Diaphragm Pumps

Model	Curve	Driver	Run Time (Hours)	Tank Size (Gal/Ltr.)	Ship Wt. (Lbs.)
338G-96	В	Honda GX120▲	2.0	0.52/2.0	165
338G-K6	В	Kit, Less Engine	2.0	N/A	135
338E-96*	А	1.5 HP Electric Motor*	N/A	N/A	175
338E-K6	Α	Kit, Less Motor	N/A	N/A	135

Maximum	Solids	Handling	Capacity:	1-1/4"	Diameter

Model	SUC*	DIS*	IS* L** W*		H**
338G-96	2"	2"	43.3 [110.1]	22.1 [56.1]	23.2 [59.0]
338G-K6	2"	2"	N/A	22.1 [56.1]	23.2 [59.0]
338E-96*	2"	2"	44.1 [112.0]	22.1 [56.1]	23.2 [59.0]
338E-K6	2"	2"	N/A	22.1 [56.1]	23.2 [59.0]

336E/335E-96 Motors: 115/208-230 VAC, 1 Phase, 15.8 Amp, 60 Hz; 110/220 VAC 50 Hz, 17 Amps

## 3" Self-Priming Diaphragm Pumps

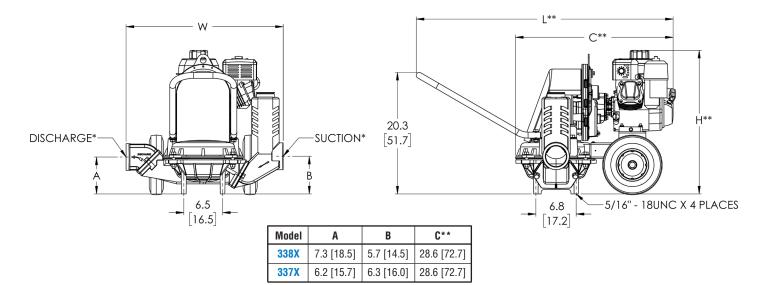
Model	Curve	Driver	Run Time (Hours)	Tank Size (Gal/Ltr.)	Ship Wt. (Lbs.)
337G-96	D	Honda GX120▲	2.0	0.52/2.0	175
337H-96	D	Honda GX160 <sup>▲</sup>	2.5	0.82/3.1	185
337Z-96	D	Hatz Diesel 1B30	2.7	0.79/3.0	205
337H-K6	D	Kit, Less Engine	N/A	N/A	145
337E-96*	С	1.5 HP Electric Motor*	N/A	N/A	185
337E-K6	С	Kit, Less Motor	N/A	N/A	145

**Construction: Sand Cast Aluminum** 

- ▲ Oil Alert Included
- \* Special Order 3 Phase Version Available

**Maximum Solids Handling** Capacity: 1-5/8" Diameter

- L\*\* H\*\* Model SUC\* DIS\* 337G-96 3" 3" 43.4 [110.1] 26.4 [67.0] | 23.4 [59.4] 3" 24.1 [61.1] 337H-96 3" 43.9 [111.6] 26.4 [67.0] 337Z-96 42.4 [107.6] 26.4 [67.0] 25.2 [64.1] 3" 26.4 [67.0] 337H-K6 3" 3" N/A 23.4 [59.4] 3" 337E-96\* 3" 44.1 [112.0] 26.4 [67.0] 23.4 [59.4] 337E-K6 3" 3" N/A 26.4 [67.0] 23.4 [59.4]
- (\*) Standard NPT (Female) pipe thread.
- (\*\*) This dimension may vary due to engine manufacturer's specifications. NOTE: Dimensions are in inches (centimeters) and have a tolerance of  $\pm 1/8$ ".



#### **Standard Features**

- Driver Options: Gasoline, Diesel or Electric Single & Three Phase Motors
- 2" to 3" NPT Port Sizes
- Maximum Temperature 180° F
- Models 338E-96/337E-96-1.5 HP Single Phase, 115/230 VAC Volt Motor with Manual Reset Overload
- Models 338G-K6/337H-K6-Kit Furnished Less Engine. For use with Gasoline or Diesel Engines with 0.75" Keyed Shaft (SAE J609a Mounting Flange)
- Models 338E-K6/337E-K6-Kit Furnished Less Motor. For use with Electric Motor (1725 RPM) or Air Motor with a Minimum of 1.5 HP (56C Mounting Flange Required)



#### **Manufacturer of AMT & IPT Pumps**

400 Spring Street • Royersford, PA 19468 USA

www.amtpump.com • 888-amt-pump (268-7867)

The Gorman-Rupp Company reserves the right to discontinue any model or change specifications at any time without incurring any obligation ©2012 American Machine and Tool Company. All rights reserved

