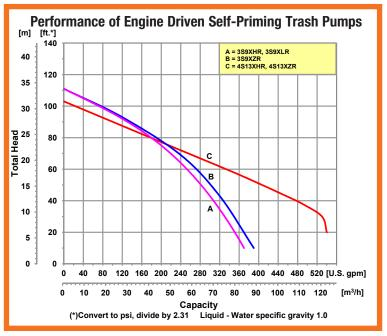


- Cast Aluminum with Internal Cast Iron Wearparts for Durability
- Silicon Carbide/Viton® Mechanical Seal
- EPDM/EPR O-Rings Standard with Optional Viton<sup>®</sup>
- 3" or 4" Removable Male NPT Suction and Discharge Ports
- Discharge Rotates in 90° Increments
- Engine Options: Honda or LCT Storm Force Gasoline or Hatz Diesel Engines
- Solids Handling and Dirty Water Design
- Maximum Solids Handling up to 2"
- Maximum Flow up to 530 GPM
- Maximum Head up to 112 Ft.
- Self-Priming to 26 Ft.
- Wheel Kit Optional



400 Spring Street • Royersford, PA 19468 USA

Model

3S9XHR



access fill plug on discharge port.

Model 3S9XLR

IPT Portable High Volume, Self-priming

Centrifugal Trash pumps include easy

cleanout with replaceable cast iron impeller

and volute that resist abrasion/wear. Pumps

are designed to handle liquids with solids

content or dissolved solids and debris. All

pumps feature aluminum housing, cast iron wearparts, built-in check valve, suction

strainer and heavy duty steel roll frame.

Heavy duty cast iron flanges with male NPT

threads that rotates in 90° increments. Easy

**GORMAN-RUP** 

## www.amtpump.com • 888-amt-pump (268-7867)

For use with nonflammable liquids compatible with pump component materials. Viton\* and Teflon\* are registered trademarks of E. I. Dupont.

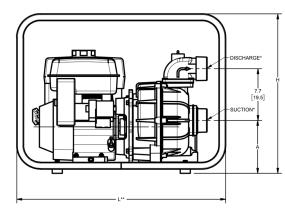
ENG-15

# **3" Trash Pumps**

Model	HP Class+	Curve	Port	Driver	Seal	Run Time (Hours)	Tank Size (Gal/Ltr.)	Ship Wt. (Lbs.)
3S9XLR	8 HP	Α	3" NPT	LCT 306CC <sup>▲</sup>	Viton® / SIC-SIC	2.2	.95/3.6	145
3S9XHR	8 HP	Α	3" NPT	Honda GX270▲	Viton®/ SIC-SIC	2.5	1.40/5.2	145
3S9XZR	8 HP	В	3" NPT	Hatz 1B40 **▲	Viton <sup>®</sup> / SIC-SIC	2.7	1.32/5.0	240

**Construction: Cast Aluminum with Cast Iron Components** 

(\*) HP Class represents market category and is not intended to define actual horsepower.



# 10.00

Maximum Solids Handling Capacity:

11/2" Diameter

2" Diameter

**Engine Driven Self-Priming Trash Pumps** 

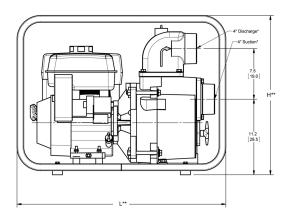
## **4" Trash Pumps**

Model	HP Class ♦	Curve	Port	Driver	Seal	Run Time (Hours)	Tank Size (Gal/Ltr.)	Ship Wt. (Lbs.)
4S13XZR	10 HP	С	4" NPT	Hatz 1B50 ***	Viton <sup>®</sup> /SIC-SIC	1.8	1.32/5.0	240
4S13XHR	13 HP	С	4" NPT	Honda GX390 <sup>++</sup> ▲	Viton®/ SIC-SIC	2.5	1.60/6.1	200
Construction: Cast Aluminum with Cast Iron Components						Maximum S	olids Handlin	g Capacity:

(♦) HP Class represents market category and is not intended to define actual horsepower. ++ 12V DC Electric Start (Battery Not Included—use BCI Group: U1 or U2)

▲ Oil Alert Included

GORMAN-RUPP



Model	DIS*	SUC*	L**	W**	Н
3S9X Series	3	3	31.0 [78.7]	22.5 [57.1]	23.6 [60.0]
4SXX Series	4	4	31.0 [78.7]	22.5 [57.1]	23.6 [60.0]

(\*) Standard NPT (Male) Pipe Thread.

(\*\*) This dimension may vary due to engine manufacturer's specifications.

NOTE: Dimensions are in inches (centimeters) and have a tolerance of + 1/8"



Manufacturer of AMT & IPT Pumps 400 Spring Street • Royersford, PA 19468 USA www.amtpump.com • 888-amt-pump (268-7867) The Gorman-Rupp Company reserves the right to discontinue any model or change specifications at any time without incurring any obligation.

©2012 American Machine and Tool Company. All rights reserved

10.0

Model

Gas/Diesel 3S9X

**Gas/Diesel 4SXX** 

A

7.8 [19.8]

11.2 [28.5]



### **Standard Features**

- Cast Iron Impeller
- Silicon Carbide Mechanical Seal with Graphite Impregnated Seat and Viton<sup>®</sup> Elastomers
- Heavy Duty Steel Roll Frame and Strainer Included
- · Built-in Check Valve
- Removable/Replaceable Cast Iron Suction/ **Discharge Ports**
- Discharge Port Rotates in 90° Increments
- Choice of Honda, LCT Storm Force Gasoline or Hatz Diesel Engines
- Vibration Dampening Feet
- Maximum Temperature 180° F
- EPDM/EPR O-rings Standard with Optional Viton®
- Optional Viton<sup>®</sup> O-ring/ Check Valve Available
- Optional Wheel Kit Available
- QSP Quick Ship Pumps

GORMAN-RUPP

0421